Are Russians healthy people? How does Russia rank in the world?

Do you know these words?

- Advantages and disadvantages
- Public health care system
- Compulsory health insurance
- be available
- in advance
- make an appointment
- examine properly
- be overworked
- properly
- GPs
- Shortage of money
- Life expectancy

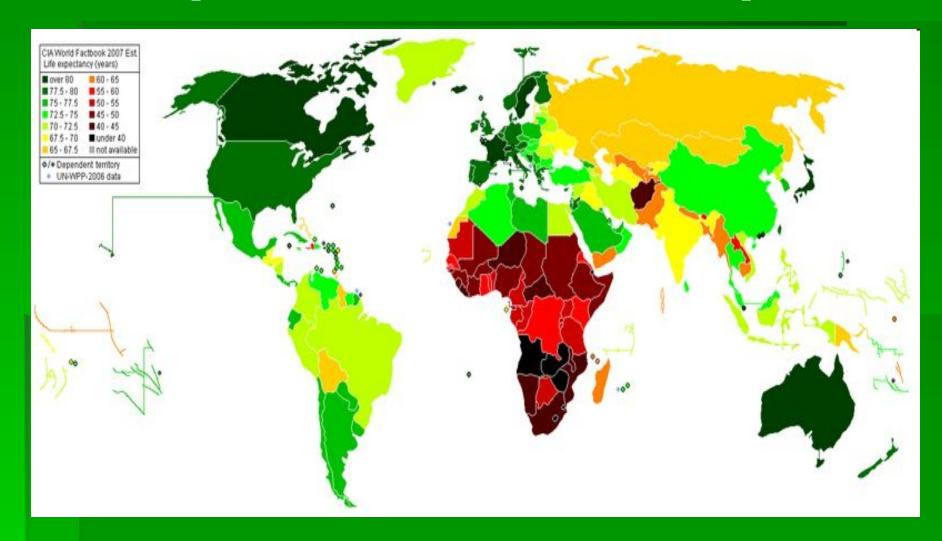
Do you know these words?

- Infant mortality
- Heart diseases
- Respiratory diseases
- Infectious diseases
- Cancer
- AIDS cases
- Immunization
- Healthy lifestyle
- To rank (highly, low)
- Public health programmes
- To get better (worse)
- Coverage
- Drinking, smoking, drug usage

Health index includes 14 indicators:

- 1.Life expectancy
- 2.Infant mortality
- 3.Immunization coverage
- 4. Number of AIDS cases
- 5.Death rates from cancer
- 6. Death rates from heart diseases
- 7. Death rates from respiratory and infectious diseases
- 8. Tobacco and alcohol use

Life expectancy in the world (Russia ranks 134th)



Life expectancy in different countries of the world

Sweden- 81

men-78

women-83

• The USA- 78

men-75

women-81

Great Britain- 79

men-76

women-81

Russia-67

men-61.5

women-74

In Russia women live 11 years less than in Japan, men live 16 years less than in Sweden!

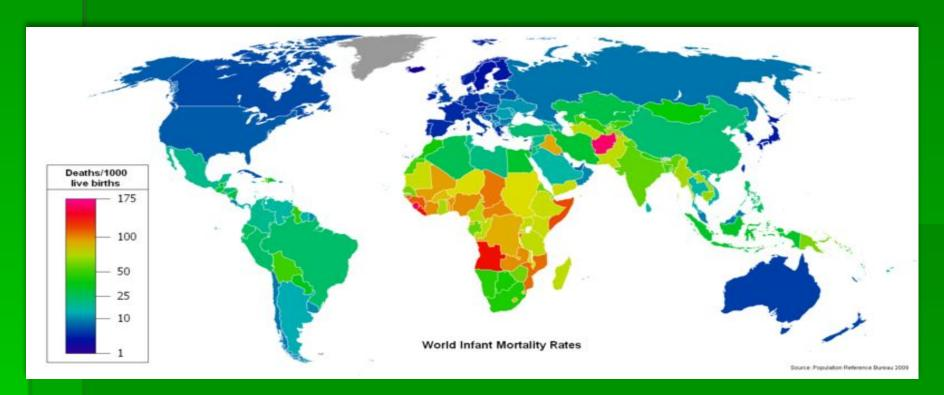
Life expectancy in Russia

(the expected number of years of life remaining at a given age.)

Year	All the population	Men	Women
1896	30.54	9.4 3	1.7
1926	42.93	40.2	45.6
- 1958			
1970	68.93	63.21	73.55
1980	67.61	61.53	73.09
1990	69.19	63.73	74.3
1995	64.52	58.12	71.59
- 2000	65.34	59.03	72.26
2006	66.6	60.37	73.23
- 2007			

Infant mortality.

Infant mortality is defined as the number of infant deaths (one year of age or younger) per 1000 live births. The most common cause worldwide has traditionally been due to dehydration from diarrhea.



Infant mortality.

Russia ranks 81st in the world in Infant mortality, between Belize and Mexico.

About 16 children per each 1000 children die.

The reasons of this situation are negative influence of environment, drug and alcohol addiction of parents, poor diets, poor medical service, etc.

Infant mortality.

Rank	Country	Infant mortality rate (deaths/1,000 live births)
1	Iceland	2.9
2	Singapore	3.0
80	Belize	16.4
81	Russia	16.6
82	Mexico	16.7
 194	Afghanistan	157
195	Sierra Leone	160.3

Child mortality

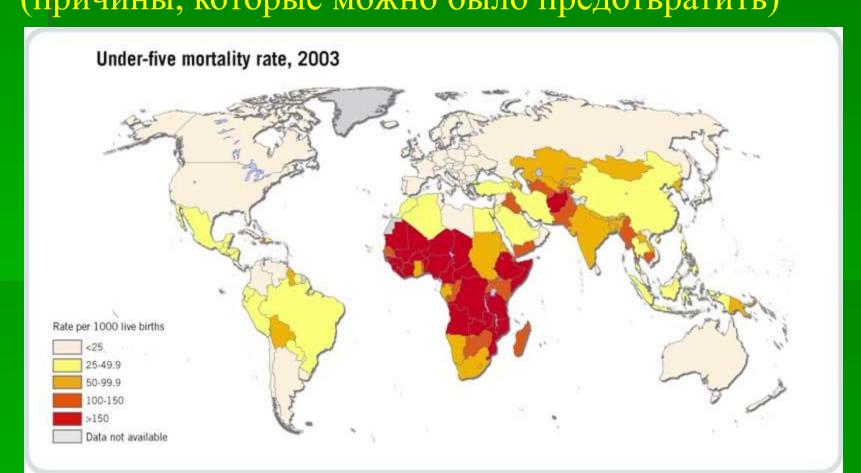
In Russia every year 14 children per each 1000 die.
In the XIX century child mortality was 123 children,
in the XV– 342 children per 1000.

According to UNICEF, most child deaths (70% in developing countries) is the result of one the following five causes or a combination of:

- Acute respiratory infections -(острые респираторные заболевания)
- Diarrhea- диарея
- Measles- корь
- Malaria- малярия
- Malnutrition- плохое питание

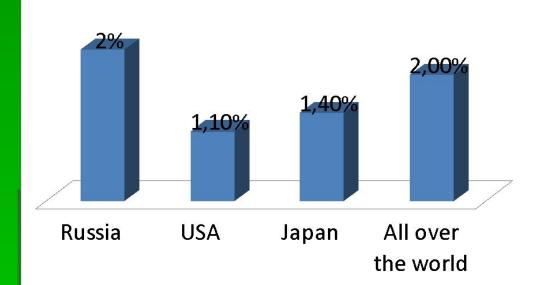
Child mortality.

About 20 million children die every year, very often from preventable causes (причины, которые можно было предотвратить)



Cancer.

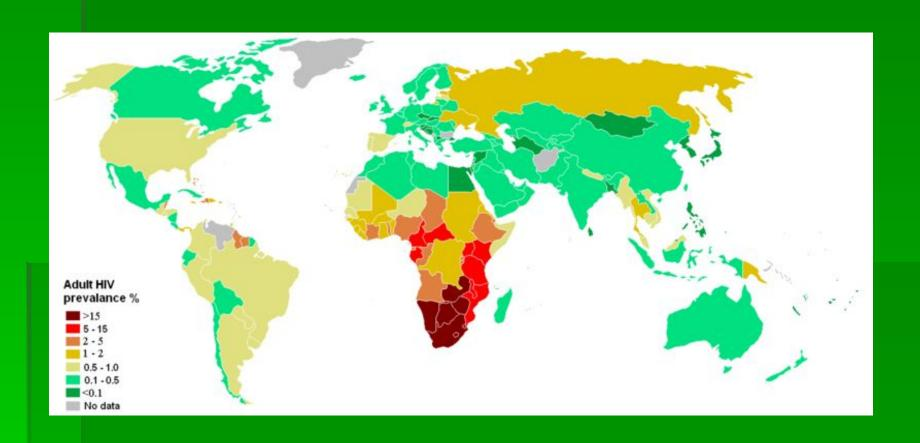




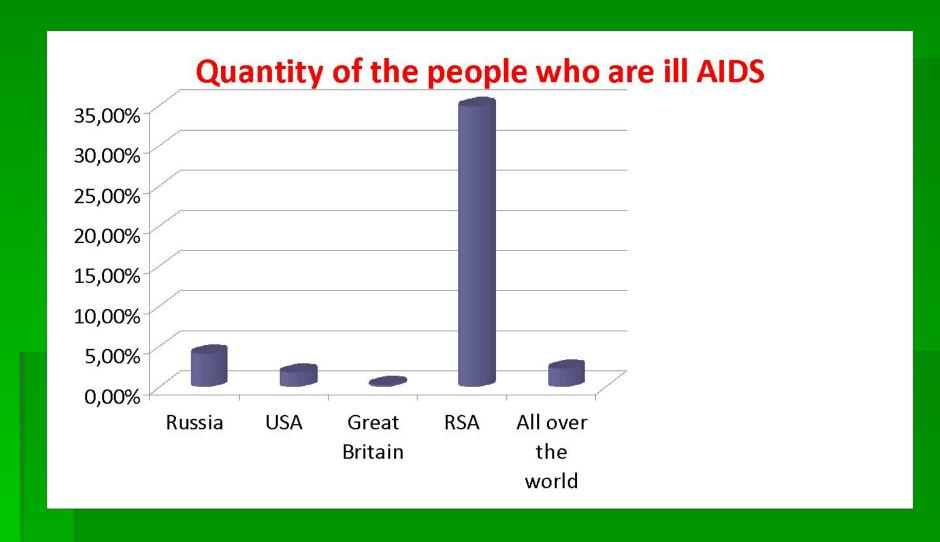
The main reasons of cancer are surplus (избыток) of salt. malnutrition, shortage of vitamins etc.

AIDS/HIV.

AIDS - acquired immune deficiency syndrome or acquired immunodeficiency syndrome is a disease of the human immune system caused by the human immunodeficiency virus (HIV).

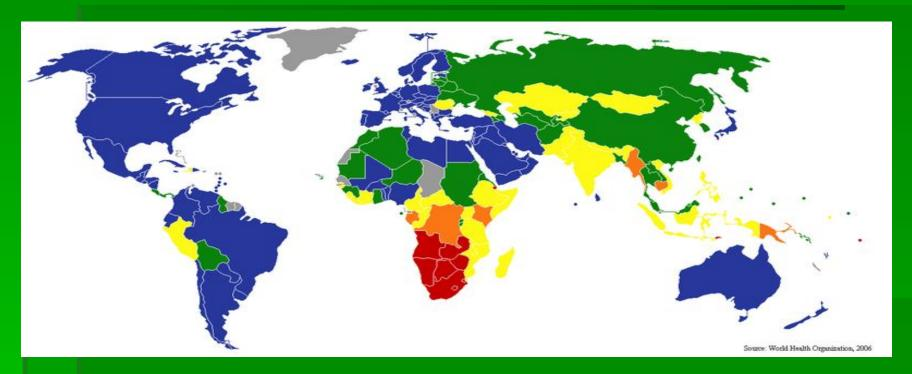


AIDS



Tuberculosis.

Tuberculosis is a common and often deadly infectious disease.



Cases per 100,000;

Red => 300, orange = 200–300, yellow = 100–200, green = 50–100, blue = 51, grey -no information

Can you answer these questions?

What is an average life expectancy in our country? a) 83 years b) 67 years c) 43 years

 How does Russia rank in the world according to life expectancy?

a) 134th b) 27th c) 97th

-What are health indicators?

-What are the healthiest countries in the world?

 What is an average life expectancy in African countries?

a) 60 b) 70 c) 40

 -What is the longest average life expectancy in the world?

a) 70 years b) 75 years c) 81 years

- Has life expectancy in Russia grown since 1958? a) yes b) no