Lesson of English in 5th class

"Countries and nationalities"



Aims of the lesson

- Development of lexical and grammatical skills.
- Development of speaking skills.
- Enrichment of pupils' vocabulary.
- Making pupils think about consciously desire of getting new knowledge.



Plan of the lesson

Hello, boys and girls. Today we are going to speak about countries and nationalities.

Before, I want you to ask some questions:

- What date is it today?
- What day is it today?
- What season is it now?
- What month is it now?
- How is the weather?
- How are you?

I. Phonetic trainning

Now, let's pronounce following words and divide them into 2 groups:

Group of sound [u:] and group of sound [u]

Cool, pool, food, mood, spoon, room, cook, look, good, broom, roof, moon, hood, spoon, bloom, hook, foot.

2. Checking home work

At home you had to learn words.

- I. Now, please, let's check it in pairs. Your task is to check each other and give an estimates.
- 2. There are Russian equivalents of words on the blackboard. You should write English equivalents. (task for one pupil, others check in first way)

3. Listen, repeat and write down in your vocabularies

- Russia Russian
- Kazakhstan Kazakh
- Great Britain Englishmen
- USA (united states of America) – American
- China Chinese
- India Indian
- Australia Australian
- Canada Canadian
- Spain Spanish



Listen, repeat and write down in your vocabularies

- France French
- Italy Italian
- Japan Japanese
- Germany German
- Turkey Turkish
- Ukraine Ukrainian
- Brazil Brazilian



4. Now we are going to guess the word

- You will see a picture of flag.
- The letters of the words are confused.
- Your task is to put letters in correct order.

asturlaia



mgyenra




acdana



anihc



crefna



albirz




daini



aiytl



icanh



hknkzatasa



srasiu



ansip




kryteu



areukni



Eargt tiairnb



5. I will take you lists of popular names, you should listen to the audio and note their country and

nationality



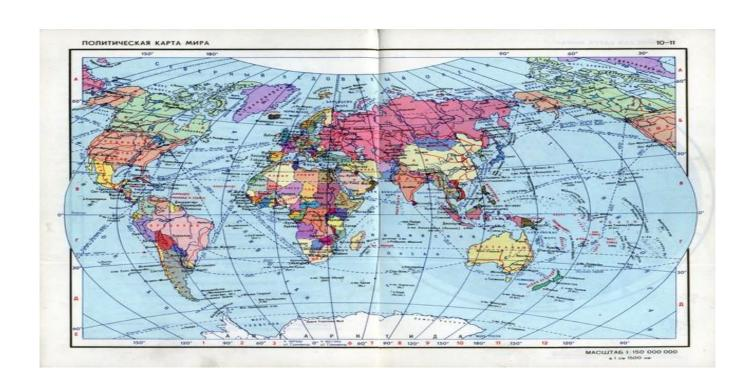
09 - Elementary CD1 - Total English.mp3

name	country	nationality
Paulo Koel'o		
Nokia phones		
Katerine Denev and Jerar Depardie		
Will Smith		
Penelope Cruz		
Gucci handbags		
Ralf and Michael Schumacher		
Roman Polansky		
Guan Lee		
Jaguar cars		
Nickole Kidman		

List of names

- Paulo Koel'o Бразильский писатель и поэт
- Nokia phones телефоны марки Нокиа
- Katerine Denev and Jerar Depardie актеры французского кино
- Will Smith актер Голливуда
- Penelope Cruz актриса Голливуда
- Gucci handbags сумки марки Гучи
- Ralf and Michael Schumacher гонщики формулы 1
- Roman Polansky крупный кинематографист
- Guan Lee мультфильм
- Jaguar cars автомобили Ягуар
- Nicole Kidman актриса Голливуда

6. There is a world map. I will name the country, we got to know today, and you, please, show it on the map.



7. Talk to your partner.

- Where are you from?
- Where do you live?
- What is your nationality?
- What is your friend's nationality?



8. Home task

- I. Learn names of countries and nationalities.
- 2. Find out capitals for each country from our lesson.
- 3. Make a diagram.

country	capital	nationality

9. Reflection

- There are cards with sad, glad and bland smiles.
- You should choose card according to your attitude to this lesson.
- Put your card into the box.





ගැනුනෙන්න්එක්ක්ක්ක්ක්