



What can you see in this picture?



What is the topic of our lesson?



This is "a magic flower". You should choose a leaf of flower with a question. I will answer it.



NOUN





Countable

We can count using numbers.
The singular form can use the determiner "a" or "an".

Uncountable

We cannot count with numbers Uncountable nouns are used with a singular verb. They usually do not have a plural form.

We cannot use a/an with these nouns.

COUNTABLE







apples

potato

tomato





burger



salad



eggs



orange



watermelon



Grapes

coffee



milk



bread



sugar



rice



cheese



tea



UNCOUNTABLE

honey



butter



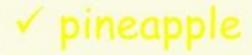
meat

Countable nouns

Examples of countable nouns

<u>singular</u>

√ apple









plural

apples 🕊



cucumbers /





Uncountable nouns

You can't count uncountable nouns.



We don't say: 'a' milk

We say: some milk





a bottle of milk



a glass of water




a jug of water




a cup of tea



a packet of tea



a jar of honey



a loaf of bread



a slice of bread



a carton of milk



a can of Coke



a bottle of Coke



a bowl of sugar



a kilo of meat



a bar of soap



a bar of chocolate



a piece of chocolate



a piece of cheese



a piece of furniture

Make the words, using the letters.



Cohctaleo

LImk


Ecehse

Let's check..














cheese

chocolate

milk

Doing exercises


• There are ____grapes in the fridge. Sadie's having _____ veggie burger and _____ salad. • I'll have _____ fruit juice please. Would you like _____ peas. • Her mum wants ____ cup of tea and ____ biscuits. Could I have _____ sugar please? There's _____bottle of ketchup in the cupboard. • I'd like ____ water.

Put the right place

milk
potato
tomato
water
cheese

bread onion carrot








Countable and Uncountable Nouns

Label the pictures. Then write C for countable noun and U uncountable noun.



I'd like to know how to understand the lesson



I do not understand

I understand a little

I understand everything

