

ENGLAND

Geographical position of England

• England situated in the southeastern part of Great Britain. It borders with Scotland to the north, in the west - with Wales.

•The territory of England is 131 km².



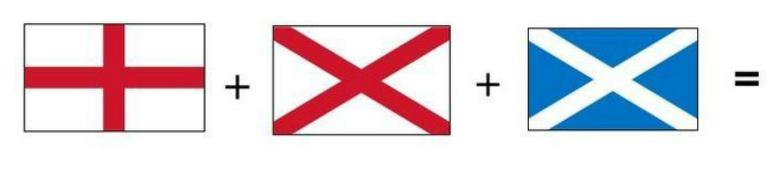
Geographical position of England

 It washed by the waters of the Atlantic Ocean, by the North Sea, by the Irish Sea, and by the waters of the English Channel.

The population of England is about 50 million people.



National symbols of England





National symbols of England

•The St George's Cross has been the national flag of England since the 13th century.



Flag of England

National symbols of


England

Coat of arms	Year	Coat of arms	Year
	<u>1133</u> — <u>1198</u>		<u>1198</u> — <u>1340</u>
	<u>1340</u> — <u>1406</u>		<u>1406</u> — <u>1603</u>
	<u>1603</u> — <u>1649</u>		<u>1649</u> — <u>1653</u>
	<u>1653</u> — <u>1660</u>		<u>1660</u> — <u>1707</u>

National symbols of

Three gold lions on a red background appeared in the English coat of arms of Richard the Lionheart after 1195 and are there still.





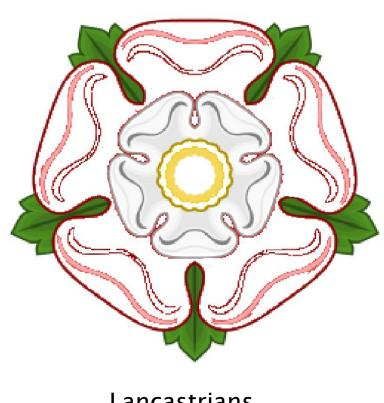


A traditional symbol of England for centuries was a lion




Robins









Thank you for your attention

Oxana Bondar Form 7(11) B Gimnasium 1